

Uniform Shop On Campus

Shop for uniforms in the uniform shop located on campus at Pimpama State Secondary College, Dixon Drive, Pimpama from **Monday 11 July**.

Trading Hours During Term Time:
Monday 8:00am - 10:30am
Wednesday 1:15pm - 3:45pm
Friday 8:00am - 10:30am

Email: PimpamaSSC@theschoollocker.com.au

Phone: 07 5540 9333 (option 8)

School Locker Loganholme Store

Your school uniforms will be available in the School Locker Loganholme store from **Saturday 9 July**. Visit the store to discover a convenient one-stop-shop for uniforms, school footwear, stationery, technology, musical instruments, sports equipment and more. Apple Authorised Service Provider, Mac1 Service, is also located inside the store.

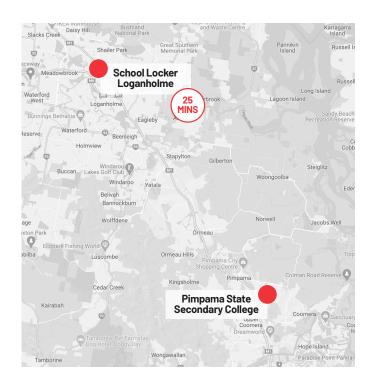
Open Monday to Saturday 3878 Pacific Highway, Loganholme 07 3440 9701

Online Shop — Coming Soon

Shop online and choose to have your order shipped directly to you or collect it from the School Locker Loganholme store or the school uniform shop. Scan the QR code below to find your uniforms online at **theschoollocker.com.au/schools/pimpama-state-secondary-college**.

Student Advantage Membership

Be sure to set up your free Student Advantage Membership. Login each time you shop online to access special pricing and ensure your school earns revenue from all your purchases. To learn more scan the QR code below to watch our explainer video. To set up your membership go to **theschoollocker.com.au/customer/account**.





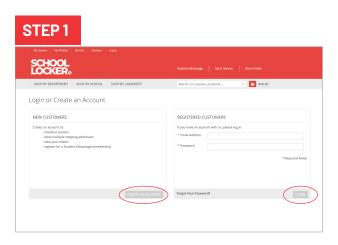




GET THE STUDENT ADVANTAGE

Follow these simple steps to access the School Locker's Student Advantage Program. To learn more scan the QR code below and watch our explainer video.

THESCHOOLLOCKER.COM.AU/CUSTOMER/ACCOUNT

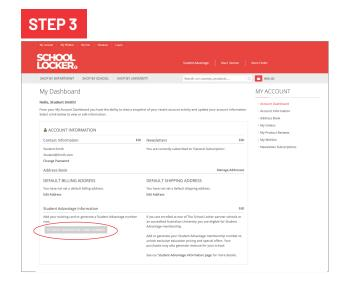


Are you a new customer?

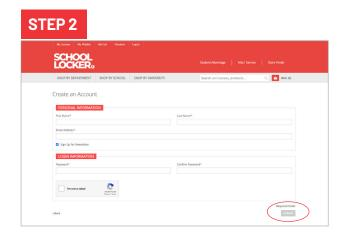
Click CREATE AN ACCOUNT and go to Step 2.

Do you have an account but need to set up your Student Advantage Membership?

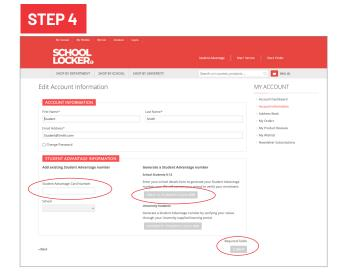
Login to your account using the REGISTERED CUSTOMERS form. Refer to Step 3 instructions.



Click on the STUDENT ADVANTAGE CARD NUMBER button. You will be re-directed to the EDIT ACCOUNT INFORMATION page.



Complete the CREATE AN ACCOUNT form.
You will be re-directed to the MY DASHBOARD page.



If you DON'T have a Student Advantage Number, click on the FOR K-12 STUDENTS CLICK HERE button. A pop-up window will appear. Complete your details including parent/guardian name, email address, student name, school and year level. Click SUBMIT. This will immediately assign your Student Advantage number to your account. Click SAVE and you will see Student Advantage pricing each time you login.



